20-21 Graduating Senior Survey

No. of responses = 767



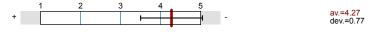
Overall indicators

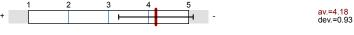
2. Section A. Faculty Contributions

Please rate your overall satisfaction with instructors in your major department on each of the following: (very satisfied, satisfied, neither satisfied nor dissatisfied, dissatisfied, very dissatisfied) (a = 0.96)

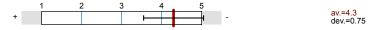


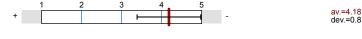
- 5. 2. Academic advising in your major ($\alpha = 0.99$)
- 6. 3. Library services ($\alpha = 0.97$)
- 7. 4. Information Technology ($\alpha = 0.96$)
- 8. 5. Career Services ($\alpha = 0.99$)
- 10. 1. To what extent do you think your college education contributed to your knowledge, skills, and personal development in each of the following areas? ($\alpha = 0.96$)













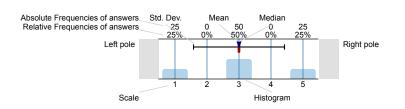
av.=4.06 dev.=0.94

av.=3.49 dev.=0.73

Survey Results

Legend

Question text

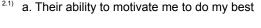


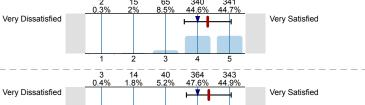
n=No. of responses av.=Mean md=Median dev.=Std. Dev. ab.=Abstention

2. Section A. Faculty Contributions

Please rate your overall satisfaction with instructors in your major department on each of the following: (very satisfied, satisfied, neither satisfied nor dissatisfied, dissatisfied, very dissatisfied)

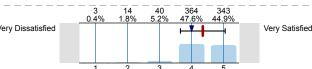






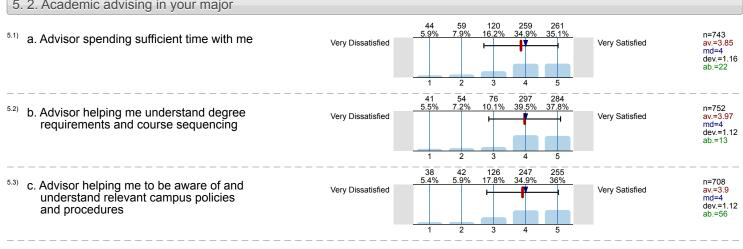
n=763 av.=4.31 md=4 dev.=0.73

b. How carefully they explain the expectations of student performance in the course



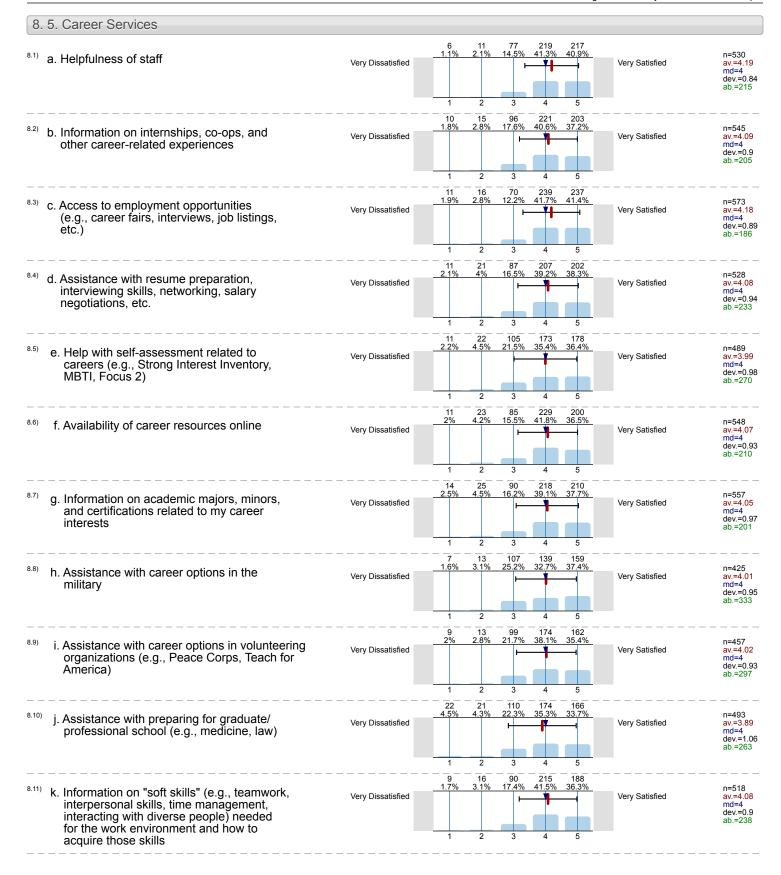
n=764 av.=4.35 md=4 dev.=0.7

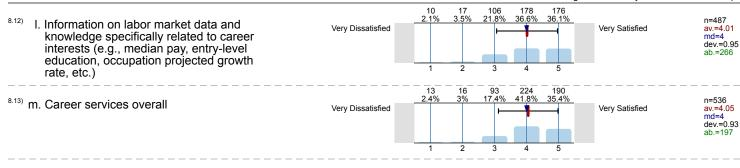









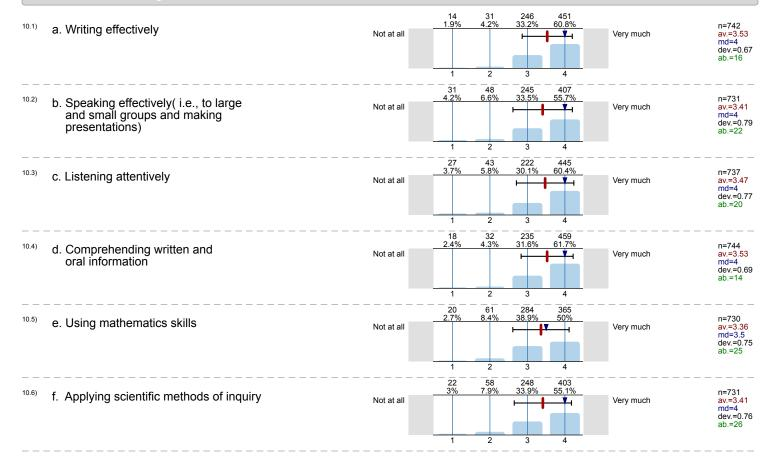




8.14) 6. At what point during your time at Fayetteville State University did you first get career-related information or advice from an academic advisor, career advisor, or faculty member on campus?



10. 1. To what extent do you think your college education contributed to your knowledge, skills, and personal development in each of the following areas?





11. 2. A. Please indicate whether you participated in the following activities while an undergraduate at Fayetteville State University and whether or not you received course credit (i.e., credits that count toward your degree) for your participation. If you participated in an activity more than one time, and received course credit for one time and not the other, you can indicate that in your response.

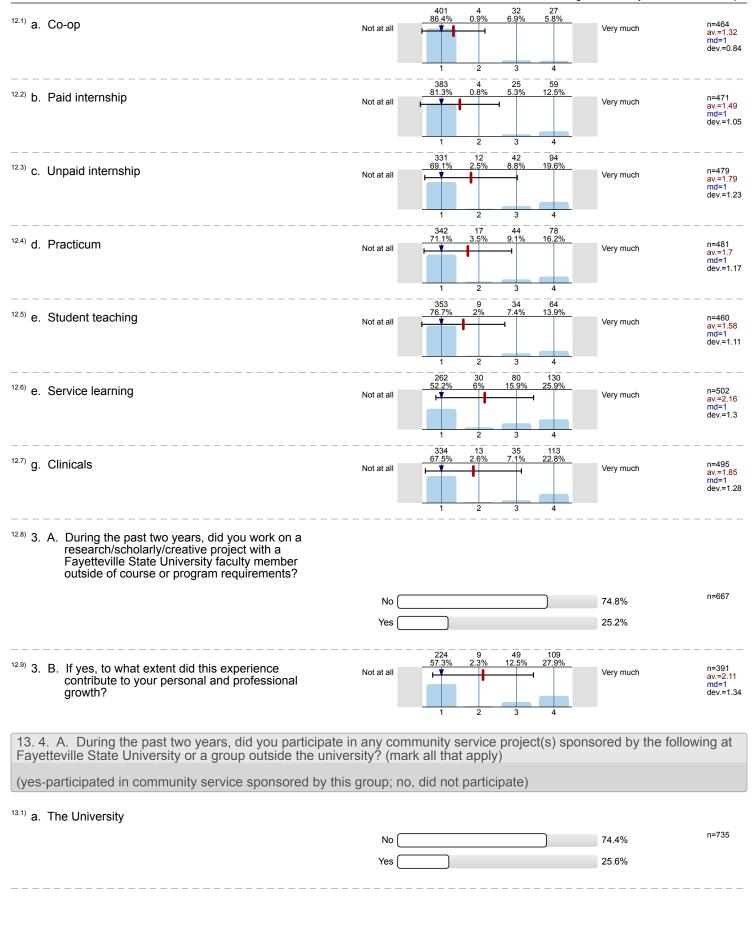
(Never did, Yes-received course credit, Yes-at least once for course credit AND at least once without getting course credit, Yes-but did NOT receive course credit)

^{11.1)} a. Co-op

Never did		94.6%	n=747
Yes-but did NOT receive course credit	0	1.2%	
Yes-at least once for course credit AND at least once without getting course credit	Q	1.3%	
Yes-received course credit	0	2.8%	

^{11.2)} b. Paid internship			
Never did		90.5%	n=744
Yes-but did NOT receive course credit		5.8%	
Yes-at least once for course credit AND at least once without getting course credit	0	1.1%	
Yes-received course credit	0	2.7%	
11.3) c. Unpaid internship			
Never did		81.7%	n=738
Yes-but did NOT receive course credit	0	4.1%	
Yes-at least once for course credit AND at least once without getting course credit		1.4%	
Yes-received course credit		12.9%	
11.4) d. Practicum			
Never did		83.8%	n=739
Yes-but did NOT receive course credit	I	0.9%	
Yes-at least once for course credit AND at least once without getting course credit	0	2%	
Yes-received course credit		13.3%	
^{11.5)} e. Student teaching			
Never did		88.9%	n=747
Yes-but did NOT receive course credit	0	2.9%	
Yes-at least once for course credit AND at least once without getting course credit	0	1.7%	
Yes-received course credit		6.4%	
^{11.6)} f. Service learning			
Never did		67.7%	n=745
Yes-but did NOT receive course credit	0	3.4%	
Yes-at least once for course credit AND at least once without getting course credit		6.2%	
Yes-received course credit		22.8%	
^{11.7)} g. Clinicals			
Never did		80%	n=744
Yes-but did NOT receive course credit		1.1%	
Yes-at least once for course credit AND at least once without getting course credit	0	1.7%	
Yes-received course credit		17.2%	
12. 2. B. If you participated in any of the above activities (either experience(s) contribute to your personal and professional growt	for or not for course credit), to wh	nat extent did the	
(Very much, Somewhat, A little, Not at all)			

10/07/2021 Class Climate Evaluation Page 8



^{13.2)} b. An INSTITUTION club			
	No	80.7%	n=732
	Yes	19.3%	
13.3) c. Greek life or fraternity/sorority			
	No (91.7%	n=725
	Yes	8.3%	
13.4) d. A University program			
	No	81.1%	n=720
	Yes	18.9%	
	No	71.9%	n=729
	Yes	28.1%	
^{13.6)} f. A non-academic center, unit/department, etc.			n=704
	No [88.9%	n=721
	Yes	11.1%	
13.7) g. Participated in a community service project organized by a group outside the university			
	No (75%	n=728
	Yes	25%	
13.8) h. Participated but don't remember who sponsored the activity			
	No	84.8%	n=726
	Yes	15.2%	
13.9) 4. B. If you participated in a community service project sponsored by any of the above, to what extent did the experience (s) contribute to your personal and professional growth?	Not at all 180 31 101 206 39.8% 180 31 101 206 39.8%	Very much	n=518 av.=2.64 md=3 dev.=1.31
14. 5. While school has been in session this academic	year, about how many hours per week have	ve you spent w	orking for
pay?			

(0, 1-5, 6-10, 11-15, 16-20, 21-25, 26-30, more than 30)

6.9%

47.8%

14.1) a. **on** campus? n=700 0 83.6% 1-5 1.7% 6-10 4.4% 11-15 1.6% 16-20 3.3% 21-25 🗍 2.1% 26-30 **T** 0.4% more than 30 () 2.9% 14.2) b. off campus? n=734 0 25.5% 1-5 🗍 2% 6-10 3% 11-15 2.9% 16-20 5.7% 21-25 6.1%

15. Section D: Other Offices That Serve You

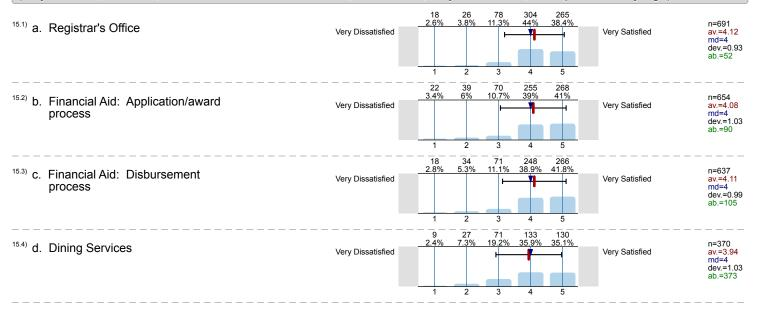
These next questions ask for your opinion about the services provided by various offices on campus, the staff associated with those offices, and about campus safety.

more than 30

26-30

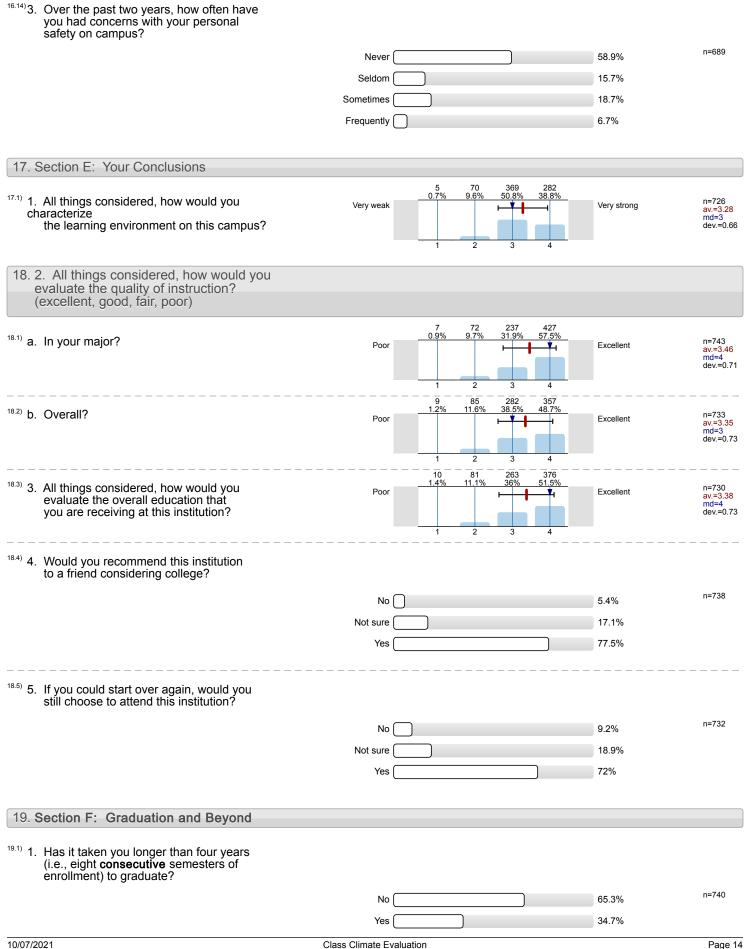
1. First, in thinking about your past two years at Fayetteville State University, please rate your satisfaction with the **services** provided by the following offices on campus.

(very satisfied, satisfied, neither satisfied nor dissatisfied, dissatisfied, very dissatisfied, no experience to judge)









20. 2. (IF F1='yes', if F1='no' proceed to next question) Listed below are various reasons why it might have taken you longer than four years to graduate. Please indicate the top three reasons it took you longer than four years to graduate.

(Response options: Most Important, 2nd Most Important, 3rd Most Important)

^{20.1)} a.	I wanted to/was advised to take a lighter course load	e			
		not selected		76.8	% n=431
		third most important		8.6%	, 0
		second most important		7.2%	, 0
		most important		7.4%	6
b.	I could not get the courses I needed				
		not selected		71.3	% n=415
		third most important		9.2%	6
		second most important		9.4%	, 0
		most important		10.1	%
	I lost credits when I transferred to FSU				
		not selected		79.1	% n=422
		third most important		6.4%	6
		second most important		5%	
		most important		9.5%	6
d.	I changed majors				
		not selected		64.9	% n=424
		third most important		5.4%	ó
		second most important		12.3	%
		most important		17.5	%
20.5) e.	I am graduating with more than one major			- — — — .	
		not selected		89.1	% n=414
		third most important	0	3.1%	o o
		second most important	0	3.4%	6
		most important	0	4.3%	6

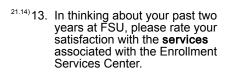
20.6)			
f. My participation in a Study Abroad program			
	not selected	94.4%	n=413
	third most important []	2.9%	
	second most important ()	2.4%	
	most important	0.2%	
g. My participation in a co-op, internship, practicum, student teaching, etc.			
	not selected	86.8%	n=409
	third most important	4.9%	
	second most important	4.2%	
	most important	4.2%	
20.8) h. The number of hours I spent working for pay		 	
	not selected	59.3%	n=427
	third most important	8.9%	
	second most important	15.5%	
	most important	16.4%	
20.9) i. Financial reasons		 	
	not selected	65.2%	n=417
	third most important	7.4%	
	second most important	13.2%	
	most important	14.1%	
^{20.10)} j. I went part-time for personal (non-financial) reasons (e.g., medical, family, etc.)		 	
	not selected	75.1%	n=418
	third most important	7.4%	
	second most important	6.5%	
	most important	11%	
^{20.11)} k. I took a semester or more off for personal (non-financial) reasons (e.g., medical, family, etc.)		 	
	not selected	70.8%	n=425
	third most important	6.8%	
	second most important	6.1%	
	most important	16.2%	

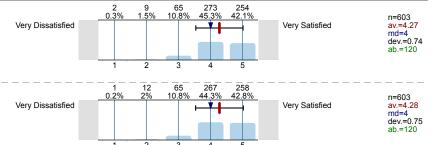
not selected
second most important
most important
20.14) 3. Please indicate the best description of your primary plans following graduation by marking the one most appropriate response below. (Mark only One response) Other
following graduation by marking the one most appropriate response below. (Mark only One response) Other
following graduation by marking the one most appropriate response below. (Mark only One response) Other
I don't know yet I don't know yet I will be starting or raising a family I will be engaged in volunteer activity (e.g., Peace Corps) I will be entering or continuing military service I will be entering or continuing military service 4.3% I am neither seeking employment nor planning on attending school next year I will take more undergraduate courses next year I will be going to graduate or professional school part-time and working part-time next year 8.8%
I will be starting or raising a family 1.3% I will be engaged in volunteer activity (e.g., Peace Corps) 1 0.6% I will be entering or continuing military service 1 4.3% I am neither seeking employment nor planning on attending school next year 1 0.9% I will take more undergraduate courses next year 1 0.9% I will be going to graduate or professional school part-time and working part-time next year 1 8.8%
I will be engaged in volunteer activity (e.g., Peace Corps) I will be entering or continuing military service I am neither seeking employment nor planning on attending school next year I will take more undergraduate courses next year I will be going to graduate or professional school part-time and working part-time next year 8.8%
I will be entering or continuing military service 4.3% I am neither seeking employment nor planning on attending school next year I will take more undergraduate courses next year I will be going to graduate or professional school part-time and working part-time next year 8.8%
I am neither seeking employment nor planning on attending school next year I will take more undergraduate courses next year O.9% I will be going to graduate or professional school part-time and working part-time next year
I will take more undergraduate courses next year 0.9% I will be going to graduate or professional school part-time and working part-time next year 8.8%
I will be going to graduate or professional school part-time and working part-time next year
I will be going to graduate or professional school full-time next year
10.070
I am currently seeking, or plan to seek, paid employment
I will continue in my current paid job
I have accepted a part-time paid job $oldsymbol{I}$
I have accepted a full-time paid job, not related to my field of study (not by choice) [
I have accepted a full-time paid job, not related to my field of study (by choice) 1.2%
I have accepted a full-time paid job related to my field of study
21. Section G: Supplementary Questions
1. What is your gender?
Male
Female 72.7%
21.2) 2. What is your race/ethnicity?
White
Black or African American 54.4%
American Indian or Alaska Native () 2.2%
Asian ()
Native Hawaiian or other Pacific Islander 0.7%
Hispanic 8.4%
Other ① 3.9%

^{21.3)} 3. What is your major?

Accounting (3.7	% n=733
Art Education I	0.4	%
Banking & Finance 	0.7	%
Biology	5.9	%
Birth-Kindergarten	0.5	%
Business Admin	9.8	%
Chemistry ()	1.9	%
Communication []	1.4	%
Computer Science ()	2.2	%
Criminal Justice	9%	
Elementary Education ()	1.8	%
English, Language and Lit. 🛭	1.2	%
English Language & Lit. Sec. Ed	0.1	%
Fire & Emergency Services Administration	4.1	%
Forensic Science ()	2.6	%
Geospatial Sciences	0.1	%
Healthcare Administration	3.5	%
History [1.1	%
Intelligence Studies [1.1	%
Interdisciplinary Studies 🗍	3%	
Mathematics]	0.1	%
Mathematics, Sec, Ed	0.3	%
Middle Grades [0.8	%
Music	0.1	%
Music Education]	0.1	%
Nursing	18.	3%
Physical Education [1.2	%
Political Science [1.1	%
Psychology	129	%
Social Work	4.6	%
Sociology	5.3	%
Spanish	0.1	%
Visual Arts ()	1.6	%
If you answered the previous question, please select a salary range		
0<20,000	11.	3% n=336
20-29,999	13.	4%
30-39,999	199	%
40-49,999	16.	7%
50,000+	39.	6%

^{21.7)} 6, Were you accepted into a:			
	Medical School	5.3%	n=75
	Law School 🗍	4%	
	Veterinary School	0%	
	Graduate Education Program	74.7%	
G	Graduate Engineering Program	4%	
	Graduate Nursing Program	12%	
7. To what extent did your FSU experience help you develop a global perspective?	Not at all 43 87 6.3% 12.7%	285 268 41.7% 39.2% Very much	n=683 av.=3.14 md=3 dev.=0.87 ab.=41
^{21.9)} 8. To what extent did your FSU experience help you develop critical thinking skills?		254 380 36.5% 54.7% Very much	n=695 av.=3.44 md=4 dev.=0.72 ab.=22
^{21.10)} 9. In your senior year, approximately how ma hours did you spend outside of class preparing for class?	ny		
	1-4	21%	n=714
	5-8	31.2%	
	9-12	16.7%	
	More than 12	31.1%	
^{21.11)} 10. Approximately what percentage of your major courses required papers or reports of more than ten pages?			
	Less than 25%	42.5%	n=720
	25%	20.7%	
	50%	19.6%	
	75%+	17.2%	
^{21.12)} 11. Did your major provide an opportunity for you to integrate knowledge from various major courses, such as through a capstone course, senior project or thesis, or senior seminar?			
	No Company	15.3%	n=701
	Yes	84.7%	
^{21.13)} 12. Did you work on a research project with a faculty member outside of class?			
	No	78.8%	n=702
	Yes	21.2%	





^{21.15)}14. In thinking about your past two years at FSU, please rate your satisfaction with the **staff** associated with the Enrollment Services Center.

Profile

Compilation:

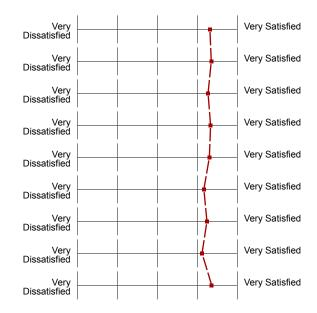
20-21 Graduating Senior Survey 10/07/2021-07:06:00 pm

Values used in the profile line: Mean

2. Section A. Faculty Contributions

Please rate your overall satisfaction with **instructors in your major department** on each of the following: (very satisfied, satisfied, neither satisfied nor dissatisfied, dissatisfied, very dissatisfied)

- $^{2.1)}\,\,$ a. Their ability to motivate me to do my best
- b. How carefully they explain the expectations of student performance in the course
- $^{2.3)}\,\,$ c. How well they explain course material
- d. The extent to which they encourage class discussion
- e. How effectively they use instructional technology in teaching and learning
- 2.6) f. How quickly they provide feedback on my work
- g. The helpfulness of their feedback on my work
- 2.8) h. The extent to which they consider different learning styles
- i. Overall satisfaction with instructors in your major



n=763	av.=4.31	md=4.00	dev.=0.73
n=764	av.=4.35	md=4.00	dev.=0.70
n=764	av.=4.27	md=4.00	dev.=0.75
n=764	av.=4.33	md=4.00	dev.=0.72
n=764	av.=4.30	md=4.00	dev.=0.77
n=764	av.=4.16	md=4.00	dev.=0.85
n=762	av.=4.24	md=4.00	dev.=0.83
n=764	av.=4.12	md=4.00	dev.=0.88
n=759	av.=4.36	md=4.00	dev.=0.72

3. Section B. Help Outside the Classroom

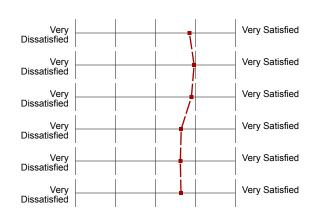
 Throughout the various stages of my academic career at Fayetteville State University, I had access



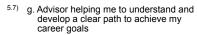
n=759 av.=4.18 md=4.00 dev.=0.93

5. 2. Academic advising in your major

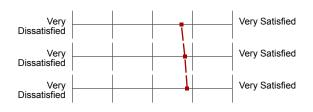
- 5.1) a. Advisor spending sufficient time with me
- 5.2) b. Advisor helping me understand degree requirements and course sequencing
- 5.3) c. Advisor helping me to be aware of and understand relevant campus policies and procedures
- 5.4) d. Advisor helping me think about postgraduation educational options (e.g., graduate school)
- e. Advisor helping me think of about post-graduate employment options
- 5.6) f. Advisor helping me think about co-ops, internships, and other career-related employment to gain work-related



n=743	av.=3.85	md=4.00	dev.=1.16
n=752	av.=3.97	md=4.00	dev.=1.12
n=708	av.=3.90	md=4.00	dev.=1.12
n=698	av.=3.65	md=4.00	dev.=1.26
n=685	av.=3.62	md=4.00	dev.=1.27
n=675	av.=3.64	md=4.00	dev.=1.25




- 5.8) h. Advisor providing me with information about whom to contact with nonacademic problems or concerns
- 5.9) i. Academic advising overall



n=703 av.=3.73 md=4.00 dev.=1.21 n=691 av.=3.81 md=4.00 dev.=1.18 n=746 av.=3.87 md=4.00 dev.=1.18

6. 3. Library services



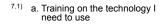
6.3) c. Space for group work

6.1) a. Helpfulness of staff

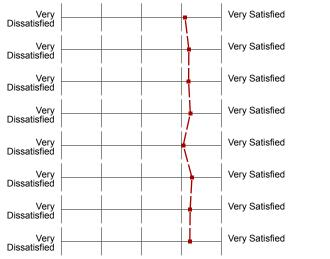
- d. Training/instruction for using library and information resources
- e. Access to databases and resources
- ^{6.6)} f. Access to online library resources
- ^{6.7)} g. Hours of operation
- 6.8) h. Effectiveness of library resources and services in improving my learning experience
- 6.9) i. Library services overall

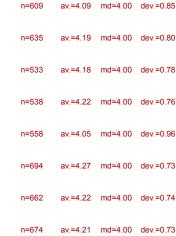


7. 4. Information Technology



- 7.2) b. Assistance from the helpdesk in solving my technology problems
- 7.3) c. Hours of operation for university computer labs
- 7.4) d. Availability of equipment and software in university computer labs to meet my needs
- 7.5) e. Availability of wireless access on campus
- 7.6) f. Online course management systems(s) used in my classes (e.g., Blackboard)
- 7.7) g. Effectiveness of information technology in improving my learning experience
- 7.8) h. Information technology services overall

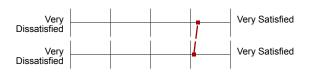




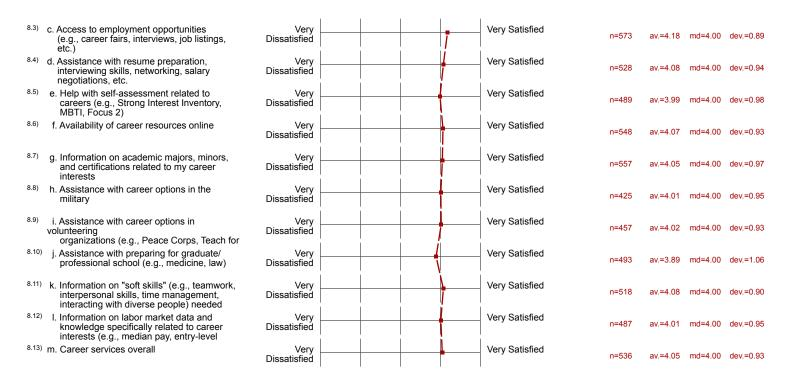
8. 5. Career Services



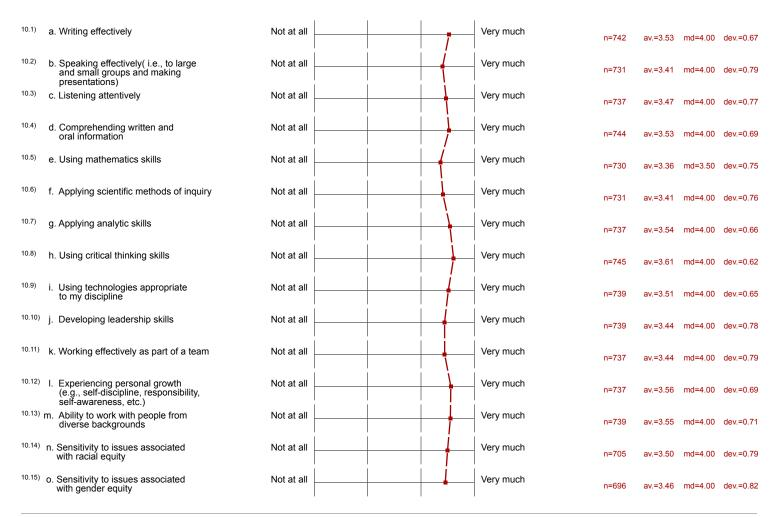
8.2) b. Information on internships, co-ops, and other career-related experiences



n=530 av.=4.19 md=4.00 dev.=0.84 n=545 av.=4.09 md=4.00 dev.=0.90

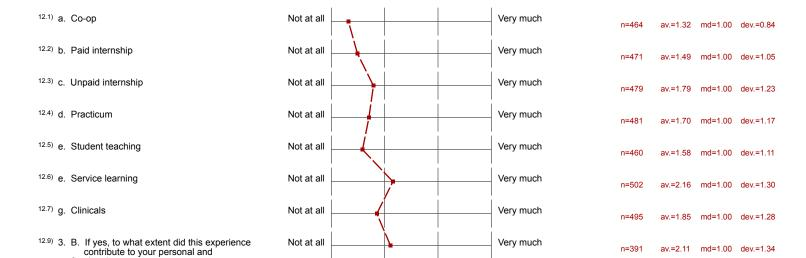


10. 1. To what extent do you think your college education contributed to your knowledge, skills, and personal development in each of the following areas?



12. 2. B. If you participated in any of the above activities (either for or not for course credit), to what extent did the experience(s) contribute to your personal and professional growth?

(Very much, Somewhat, A little, Not at all)



13. 4. A. During the past two years, did you participate in any community service project(s) sponsored by the following at Fayetteville State University or a group outside the university? (mark all that apply)

(yes-participated in community service sponsored by this group; no, did not participate)



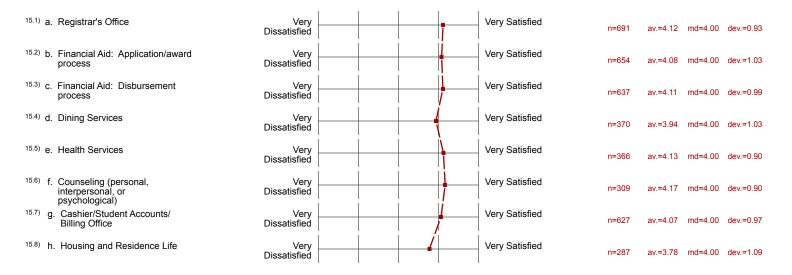
15. Section D: Other Offices That Serve You

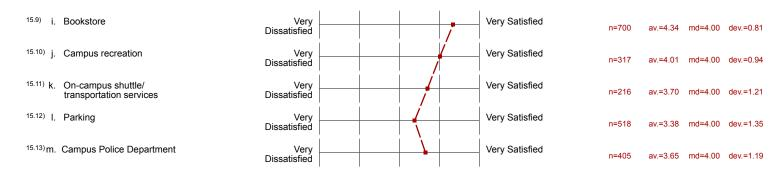
professional

These next questions ask for your opinion about the services provided by various offices on campus, the staff associated with those offices, and about campus safety.

1. First, in thinking about your past two years at Fayetteville State University, please rate your satisfaction with the **services** provided by the following offices on campus.

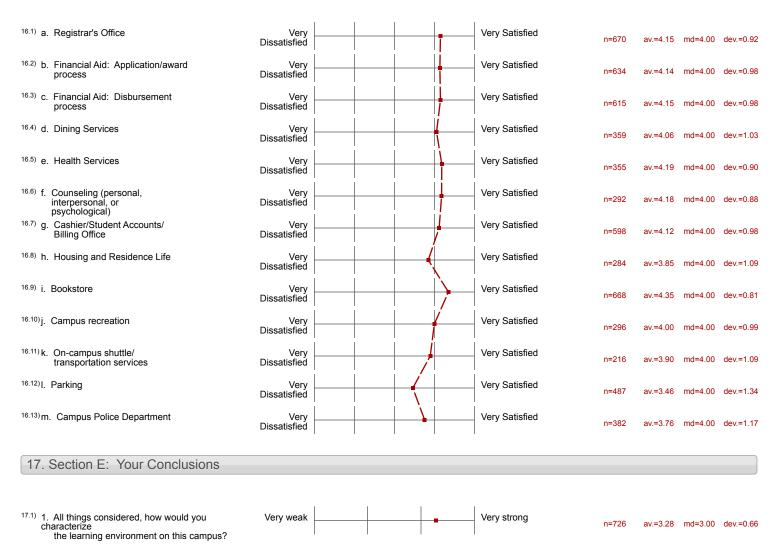
(very satisfied, satisfied, neither satisfied nor dissatisfied, dissatisfied, very dissatisfied, no experience to judge)





16. 2. Now, in thinking about your past two years at Fayetteville State University, please rate your satisfaction with the staff associated with the following offices on campus.

(very satisfied, satisfied, neither satisfied nor dissatisfied, dissatisfied, very dissatisfied, no experience to judge)





evaluate the quality of instruction? (excellent, good, fair, poor)



n=733

^{18.2)} b. Overall?

18.3) 3. All things considered, how would you evaluate the overall education that you are receiving at this institution?



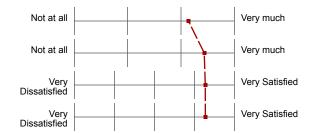
av.=3.35 md=3.00 dev.=0.73

n=730 av.=3.38 md=4.00 dev.=0.73

21. Section G: Supplementary Questions

21.8)

- 7. To what extent did your FSU experience help you develop a global perspective?
- 21.9) 8. To what extent did your FSU experience help you develop critical thinking skills?
- 21.14) 13. In thinking about your past two years at FSU, please rate your satisfaction with the services
- ^{21.15)}14. In thinking about your past two years at FSU, please rate your satisfaction with the **staff**



n=683	av.=3.14	md=3.00	dev.=0.87
n=695	av.=3.44	md=4.00	dev.=0.72
n=603	av.=4.27	md=4.00	dev.=0.74
n=603	24-4-28	md=4.00	dev =0.75

Profile Line for Indicators

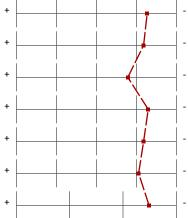
Compilation:

20-21 Graduating Senior Survey 10/07/2021-07:06:00 pm

2. Section A. Faculty Contributions

Please rate your overall satisfaction with **instructors**

- 3. Section B. Help Outside the Classroom
- 5. 2. Academic advising in your major
- 6. 3. Library services
- 7. 4. Information Technology
- 8. 5. Career Services
- 10. 1. To what extent do you think your college education contributed to your knowledge, skills, and personal development in each of the following



-	av.=4.27	dev.=0.77
-	av.=4.18	dev.=0.93
-	av.=3.79	dev.=1.20
-	av.=4.30	dev.=0.75
-	av.=4.18	dev.=0.80
-	av.=4.06	dev.=0.94
-	av.=3.49	dev.=0.73