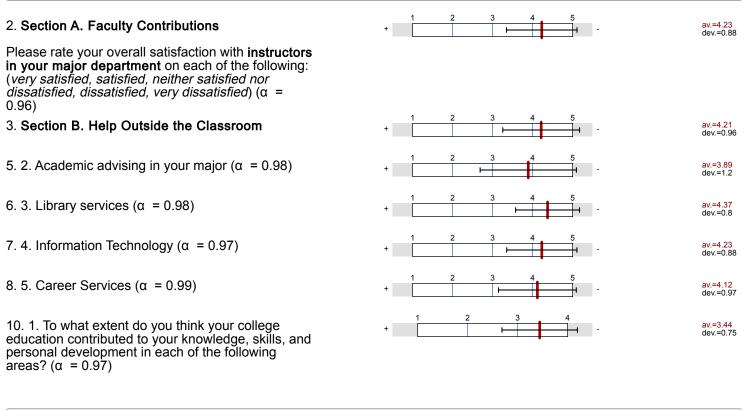
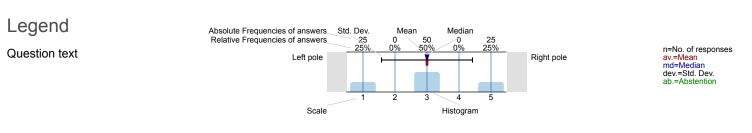
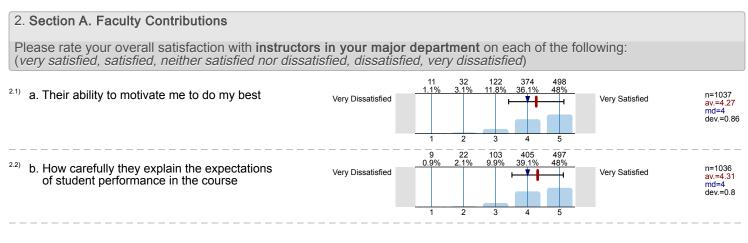
2022-2023 Graduating Senior Survey (All Depts) No. of responses = 1043

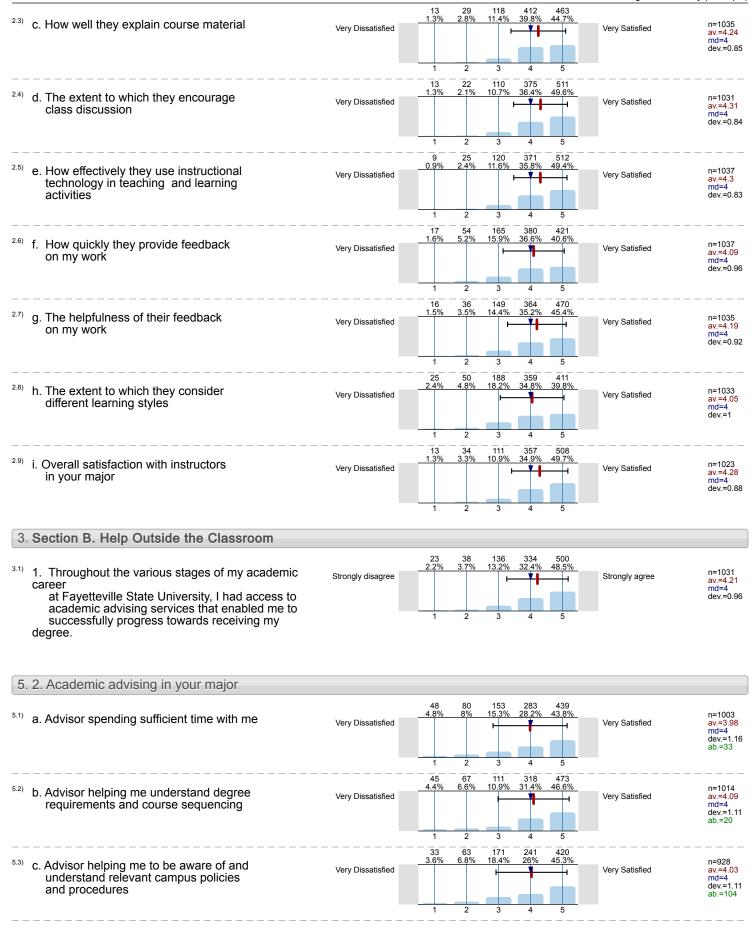
Overall indicators





Survey Results





						2022-202	23 Graduating Senior S	urvey (All Depts
^{5.4)} d. Advisor helping me think about post- graduation educational options (e.g., graduate school)	Very Dissatisfied	71 7.7%	78 8.4% 2	191 20.7%	214 23.2%	370 40%	Very Satisfied	n=924 av.=3.79 md=4 dev.=1.26 ab.=109
^{5.5)} e. Advisor helping me think of about post-graduate employment options	Very Dissatisfied	73 8.1%	87 9.7% 2	207 23%	193 21.4%	341 37.8%	Very Satisfied	n=901 av.=3.71 md=4 dev.=1.28 ab.=132
^{5.6)} f. Advisor helping me think about co-ops, internships, and other career-related employment to gain work-related experience during my final two years as an undergraduate	Very Dissatisfied	75 8.3%	87 9.6% 2	205 22.6%	211 23.3%	329 36.3%	Very Satisfied	n=907 av.=3.7 md=4 dev.=1.28 ab.=123
^{5.7)} g. Advisor helping me to understand and develop a clear path to achieve my career goals	Very Dissatisfied	66 7.1%	84 9% 2	192 20.7%	224 24.1%	363 39.1%	Very Satisfied	n=929 av.=3.79 md=4 dev.=1.25 ab.=102
 ^{5.8)} h. Advisor providing me with information about whom to contact with non- academic problems or concerns 	Very Dissatisfied	58 6.1%	73 7.7%	165 17.4%	246 25.9%	407 42.9%	Very Satisfied	n=949 av.=3.92 md=4 dev.=1.21 ab.=83
^{5.9)} i. Academic advising overall	Very Dissatisfied	54 5.3%	83 8.2% 2	152 15% H	284 28.1%	438 43.3% 1 5	Very Satisfied	n=1011 av.=3.96 md=4 dev.=1.18 ab.=14
6. 3. Library services								
^{6.1)} a. Helpfulness of staff	Very Dissatisfied	6 0.8%	2	97 13.2%	248 33.6%	379 51.4%	Very Satisfied	n=737 av.=4.34 md=5 dev.=0.8 ab.=298
^{6.2)} b. Space for individual student work	Very Dissatisfied	6 0.9%	2	84 12%	208 29.6%	399 56.8%	Very Satisfied	n=702 av.=4.41 md=5 dev.=0.79 ab.=331
^{6.3)} c. Space for group work	Very Dissatisfied	0.9%	0.7%	100 14.6%	202 29.4%	374 54.4%	Very Satisfied	n=687 av.=4.36 md=5 dev.=0.82 ab.=339
^{6.4)} d. Training/instruction for using library and information resources	Very Dissatisfied	4 0.5%	6 0.8%	109 14.9%	243 33.2%	371 50.6%	Very Satisfied	n=733 av.=4.32 md=5 dev.=0.8 ab.=299
^{6.5)} e. Access to databases and resources	Very Dissatisfied	7 0.8%	7 0.8%	88 10.6%	271 32.7%	455 55%	Very Satisfied	n=828 av.=4.4 md=5 dev.=0.78 ab.=202

	5 15 75 979 497	
Very Dissatisfied	5 15 75 273 487 0.6% 1.8% 8.8% 31.9% 57% 1 2 3 4 5	n=855 av.=4.43 md=5 dev.=0.77 ab.=180
Very Dissatisfied	10 16 102 223 383 1.4% 2.2% 13.9% 30.4% 52.2% 1 2 3 4 5	n=734 av.=4.3 md=5 dev.=0.88 ab.=299
Very Dissatisfied	6 7 92 254 428 0.8% 0.9% 11.7% 32.3% 54.4% 1 2 3 4 5	n=787 av.=4.39 md=5 dev.=0.79 ab.=244
Very Dissatisfied	5 9 84 284 444 0.6% 1.1% 10.2% 34.4% 53.8% 1 2 3 4 5	n=826 av.=4.4 md=5 dev.=0.76 ab.=197
	$\begin{array}{c ccccccccccccccccccccccccccccccccccc$	n=821 av.=4.17 md=4 dev.=0.9 ab.=208
	$\begin{array}{c ccccccccccccccccccccccccccccccccccc$	n=841 av.=4.28 md=4 dev.=0.86 ab.=189
	$\begin{array}{c ccccccccccccccccccccccccccccccccccc$	n=693 av.=4.2 md=4 dev.=0.92 ab.=339
	$ \begin{array}{cccccccccccccccccccccccccccccccccccc$	n=697 av.=4.25 md=4 dev.=0.86 ab.=332
	$\begin{array}{c ccccccccccccccccccccccccccccccccccc$	n=723 av.=4.07 md=4 dev.=1.05 ab.=302
	$ \begin{array}{c ccccccccccccccccccccccccccccccccccc$	n=936 av.=4.33 md=5 dev.=0.82 ab.=97
	7 12 141 327 408 0.8% 1.3% 15.8% 36.5% 45.6%	n=895 av.=4.25 md=4 dev.=0.82 ab.=137
	$\begin{array}{c ccccccccccccccccccccccccccccccccccc$	n=914 av.=4.25 md=4 dev.=0.8 ab.=111
	Very Dissatisfied Very Dissatisfied	Very Dissatisfied Very Dissatisfied Very Dissatisfied 1 2 3 4 5 Very Dissatisfied 1 2 3 4 5 Very Dissatisfied 1 2 3 4 5 Very Dissatisfied 0 5 0 75 12 5 34 45 544 544 544 544 55 Very Dissatisfied 0 5 0 75 12 5 34 45 544 544 55 Very Dissatisfied 0 5 5 11 5 12 5 34 45 544 544 55 1 2 3 4 5 1 2 3 4 5 0 5 25 13 5 275 4275 1 2 3 4 5 0 5 25 13 5 26 575 4275 1 2 3 4 5 0 5 25 13 5 26 575 4275 1 2 3 4 5 0 5 25 13 5 275 45 575 575 575 575 575 575 575 575 57

8.	5. Career Services			
3.1)	a. Helpfulness of staff		$\begin{array}{c ccccccccccccccccccccccccccccccccccc$	n=765 av.=4.26 md=4 dev.=0.88 ab.=267
.2)	b. Information on internships, co-ops, and other career-related experiences		$\begin{array}{c ccccccccccccccccccccccccccccccccccc$	n=791 av.=4.18 md=4 dev.=0.95 ab.=235
.3)	c. Access to employment opportunities (e.g., career fairs, interviews, job listings, etc.)	Very Dissatisfied	1 2 3 280 378 1.4% 2.2% 15.2% 34.6% 46.7% 1 2 3 4 5	n=810 av.=4.23 md=4 dev.=0.88 ab.=223
4)	d. Assistance with resume preparation, interviewing skills, networking, salary negotiations, etc.	Very Dissatisfied	15 24 145 220 330 2% 3.3% 19.8% 30% 45% 1 2 3 4 5	n=734 av.=4.13 md=4 dev.=0.97 ab.=298
5)	e. Help with self-assessment related to careers (e.g., Strong Interest Inventory, MBTI, Focus 2)	Very Dissatisfied	15 27 147 207 302 2.1% 3.9% 21.1% 29.7% 43.3% 1 2 3 4 5	n=698 av.=4.08 md=4 dev.=0.99 ab.=327
6)	f. Availability of career resources online	Very Dissatisfied	16 20 148 244 362 2% 2.5% 18.7% 30.9% 45.8% 1 2 3 4 5	n=790 av.=4.16 md=4 dev.=0.9: ab.=237
7)	g. Information on academic majors, minors, and certifications related to my career interests	Very Dissatisfied	13 27 144 253 360 1.6% 3.4% 18.1% 31.7% 45.2% 1 2 3 4 5	n=797 av.=4.15 md=4 dev.=0.9- ab.=231
3)	h. Assistance with career options in the military	Very Dissatisfied	11 21 153 164 268 1.8% 3.4% 24.8% 26.6% 43.4% Very Satisfied	n=617 av.=4.06 md=4 dev.=0.9 ab.=411
9)	i. Assistance with career options in volunteering organizations (e.g., Peace Corps, Teach for America)	Very Dissatisfied	17 24 148 194 278 2.6% 3.6% 22.4% 29.3% 42.1% 1 2 3 4 5	n=661 av.=4.05 md=4 dev.=1.0 ab.=363
10)	j. Assistance with preparing for graduate/ professional school (e.g., medicine, law)	Very Dissatisfied	25 34 151 193 296 3.6% 4.9% 21.6% 27.6% 42.3% 1 2 3 4 5	n=699 av.=4 md=4 dev.=1.08 ab.=329
	k. Information on "soft skills" (e.g., teamwork, interpersonal skills, time management, interacting with diverse people) needed for the work environment and how to acquire those skills	Very Dissatisfied	16 24 151 228 321 2.2% 3.2% 20.4% 30.8% 43.4% 1 2 3 4 5	n=740 av.=4.1 md=4 dev.=0.98 ab.=288

^{3.12)}	Information on labor market data and knowledge specifically related to career interests (e.g., median pay, entry-level education, occupation projected growth rate, etc.)	Very Dissatisfied	21 33 3% 5.2 1 2	2 3	4	289 40.9%	Very Satisfied	n=706 av.=3.90 md=4 dev.=1.0 ab.=320
¹³⁾ m	. Career services overall	Very Dissatisfied	17 29 2.2% 3.7 1 2	<u>'% 19.4%</u>	259 32.9%	329 41.8%	Very Satisfied	n=787 av.=4.0 md=4 dev.=0. ab.=222
¹⁴⁾ 6.	At what point during your time at Fayetteville State University did you first get career-related information or advice from an academic advisor, career advisor, or faculty member on campus?							
		Never					17.8%	n=1029
		Senior year					16.2%	
		Junior year					29.3%	
		Sophomore year					11.9%	
		Freshman year					12.1%	
		At new student orientation)				8.5%	
in ea	1. To what extent do you think your co ach of the following areas?	Before new student orientation ()			337	596	4.2% nd personal dev	
in ea	1. To what extent do you think your co ach of the following areas? a. Writing effectively			66	337			n=1019 av=3.4 md=4 dev=0. ab.=15
.1)	ach of the following areas?	llege education contribute	20 2%	66 6.5% 3 F	337 3.1% 5 3 3 3 324	596 58.5%	nd personal de	n=1010 av.=3.4 md=4 dev.=0 ab.=15 n=1000 av.=3.3 md=4 dev.=0
).1) 	 ach of the following areas? a. Writing effectively b. Speaking effectively(i.e., to large and small groups and making 	Ilege education contribute	20 2%	66 6.5% 3 103 10.2% 3 10.2% 4 10.2% 4 10.2	337 3.1% 5 3 324 2.2% 5 3 336 336 336	596 58.5% 4 547	Very much	n=1019 av.=3.4 md=4 dev.=0 ab.=15 n=1000 av.=3.3 md=4 dev.=0 ab.=24 n=1000 av.=3.4 md=4 dev.=0
.1) 1) 2) 3)	 a. Writing effectively b. Speaking effectively(i.e., to large and small groups and making presentations) 	Ilege education contribute Not at all Not at all	$ \begin{array}{c ccccccccccccccccccccccccccccccccccc$	66 6.5% 3 10 10.2% 3 10.2% 3 10.2% 3 10.2% 3 10 2 74 7.3% 3 10 2 60 5.9% 3 1	337 3.1% { 3 324 2.2% { 3 336 336 3.3.4% { 3 331 2.5% {	5996 58.5% 4 54.4% 4 571 56.7% 4 607 99.6% 1 1 1 1 1 1 1 1 1 1 1 1 1	Very much	n=1015 av.=3.4 md=4 dev.=0. ab.=15 n=1006 av.=3.3 md=4 dev.=0. ab.=24 n=1007 av.=3.4 md=4 dev.=0. ab.=23 n=1018 av.=3.5 md=4 dev.=0.
in ea .1) 	 a. Writing effectively b. Speaking effectively(i.e., to large and small groups and making presentations) c. Listening attentively d. Comprehending written and 	Ilege education contribute Not at all Not at all Not at all	$ \begin{array}{c ccccccccccccccccccccccccccccccccccc$	66 6.5% 3 103 10.2% 3 10.2% 3 10.2	337 3.1% 5 3 324 2.2% 5 3 336 336 336 336 337 337 337 337 337 3	596 58.5% 4 547 54.4% 4 571 571 571 4 60.7% 4 607	Very much	n=1019 av.=3.4 md=4 dev.=0. ab.=15 n=1006 av.=3.3 md=4 dev.=0. ab.=24 n=1007 av.=3.4 md=4 dev.=0. ab.=23

			2022-202	3 Graduating Senior S	Survey (All Depts)
10.7)	g. Applying analytic skills	Not at all	$\begin{array}{c ccccccccccccccccccccccccccccccccccc$	Very much	n=1015 av.=3.47 md=4 dev.=0.69 ab.=17
— — – 10.8)	h. Using critical thinking skills	Not at all	12 52 295 662 1.2% 5.1% 28.9% 64.8%	Very much	n=1021 av.=3.57 md=4 dev.=0.65 ab.=8
 10.9)	i. Using technologies appropriate to my discipline	Not at all	1 2 3 4 19 68 329 595 1.9% 6.7% 32.5% 58.9%	Very much	n=1011 av.=3.48 md=4 dev.=0.71 ab.=18
 10.10)	j. Developing leadership skills	Not at all	$ \begin{array}{cccccccccccccccccccccccccccccccccccc$	Very much	n=1009 av.=3.42 md=4 dev.=0.79 ab.=21
— — – 10.11)	k. Working effectively as part of a team	Not at all	1 2 3 4 38 97 318 553 3.8% 9.6% 31.6% 55%	Very much	n=1006 av.=3.38 md=4 dev.=0.81 ab.=27
— — – 10.12)	I. Experiencing personal growth (e.g., self-discipline, responsibility, self-awareness, etc.)	Not at all	$ \begin{array}{cccccccccccccccccccccccccccccccccccc$	Very much	n=1019 av.=3.52 md=4 dev.=0.71 ab.=11
— — — 10.13)	 Ability to work with people from diverse backgrounds 	Not at all	$ \begin{array}{c ccccccccccccccccccccccccccccccccccc$	Very much	n=1014 av.=3.5 md=4 dev.=0.73 ab.=17
— — – 10.14)	n. Sensitivity to issues associated with racial equity	Not at all	$ \begin{array}{c ccccccccccccccccccccccccccccccccccc$	Very much	n=975 av.=3.43 md=4 dev.=0.8 ab.=54
— — – 10.15)	o. Sensitivity to issues associated with gender equity	Not at all	$ \begin{array}{cccccccccccccccccccccccccccccccccccc$	Very much	n=959 av.=3.38 md=4 dev.=0.85 ab.=64


11. 2. A. Please indicate whether you participated in the following activities while an undergraduate at Fayetteville State University and whether or not you received course credit (i.e., credits that count toward your degree) for your participation. If you participated in an activity more than one time, and received course credit for one time and not the other, you can indicate that in your response.

(Never did, Yes-received course credit, Yes-at least once for course credit AND at least once without getting course credit, Yes-but did NOT receive course credit)

^{11.1)} a. Co-op		
Never did	94.6%	n=1028
Yes-but did NOT receive course credit 🛽	1%	
Yes-at least once for course credit AND at least once without getting course credit []	1.1%	
Yes-received course credit	3.4%	

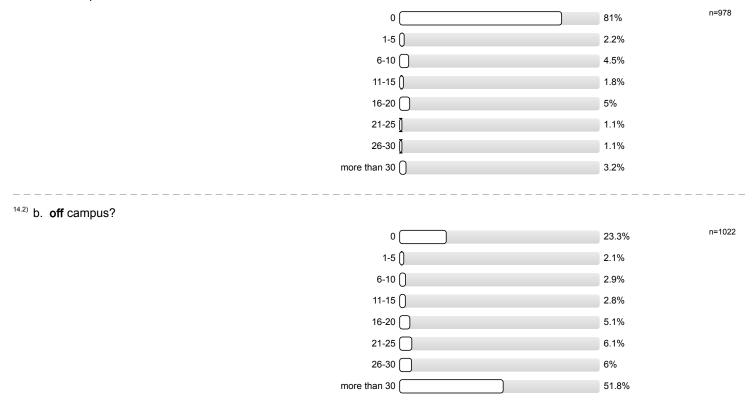
^{11.2)} b. Paid internship			
Never di	d	87.7%	n=1028
Yes-but did NOT receive course cred	it 🗌	5.1%	
Yes-at least once for course credit AND at least once without getting course cred	it ()	2%	
Yes-received course cred	it 🗌	5.2%	
^{11.3)} c. Unpaid internship			
Never di	d	86.6%	n=1030
Yes-but did NOT receive course cred		2.5%	
Yes-at least once for course credit AND at least once without getting course cred	-	1.1%	
Yes-received course cred	*	9.8%	
^{11.4)} d. Practicum			- 1005
Never di	-	87%	n=1025
Yes-but did NOT receive course cred	<u>0</u>	1.1%	
Yes-at least once for course credit AND at least once without getting course cred	-	0.8%	
Yes-received course cred	it	11.1%	
^{11.5)} e. Student teaching			
Never di	d (90.5%	n=1026
Yes-but did NOT receive course cred	it ()	1.9%	
Yes-at least once for course credit AND at least once without getting course cred	it]	0.6%	
Yes-received course cred	it 🗌	6.9%	
^{11.6)} f. Service learning			
- Never di	d	77.3%	n=1028
Yes-but did NOT receive course cred		3.8%	
Yes-at least once for course credit AND at least once without getting course cred	0	3.2%	
Yes-received course cred		15.7%	
^{11.7}) g. Clinicals			
S. CCaro	d	85.9%	n=1023
Yes-but did NOT receive course cred	-	0.7%	
Yes-at least once for course credit AND at least once without getting course cred	*	0.6%	
Yes-received course cred	-	12.8%	
12. 2. B. If you participated in any of the above activities (eithe	er for or not for course credit), to	what extent did th	ne
experience(s) contribute to your personal and professional grow	/th?		

(Very much, Somewhat, A little, Not at all)



No \$	^{13.2)} b. An INSTITUTION club			
 134) c. Greek life or fratemity/sorority 134) c. Greek life or fratemity/sorority 134) d. A University program 135) d. A non-academic college, department/program 136) d. A non-academic college, department/program 137) g. Participated in a community service project organized by a group outside the university 137) g. Participated but don't remember who sponsored the activity 137) g. Participated but don't remember who sponsored the activity 137) g. Participated but don't remember who sponsored the activity 137) g. Participated but don't remember who sponsored the activity 138) h. Participated but don't remember who sponsored the activity 139) h. Participated but don't remember who sponsored the activity 139) h. Participated but don't remember who sponsored the activity 130) h. Participated but don't remember who sponsored the activity 130) h. Participated but don't remember who sponsored the activity 130) h. Participated but don't remember who sponsored the activity 130) h. Participated but don't remember who sponsored the activity 131) h. Participated but don't remember who sponsored the activity 131) h. Participated but don't remember who sponsored the activity 131) h. Participated but don't remember who sponsored the activity 131) h. Participated but don't remember who sponsored the activity 132) h. Participated but don't remember who sponsored the activity 131) h. Participated but don't remember who sponsored the activity he ab		No	83%	n=1010
No		Yes	17%	
No				
No	^{13.3)} c. Greek life or fraternity/sorority			
ves 8.6% 11-41 d. A University program No 61.2%, m=1004 Ves 18.8% m=1014 Ves 26.4% m=1014 11-49 f. A non-academic center, unit/department, etc. No 88.8% m=1014 11-49 f. A non-academic center, unit/department, etc. No 88.8% m=1014 11-49 f. A non-academic center, unit/department, etc. No 88.8% m=1014 11-49 f. A non-academic center, unit/department, etc. No 88.8% m=1014 11-29 11.2% 11.2% m=1014 m=1014 11-49 f. A non-academic center, unit/department, etc. No 88.8% m=1014 11-29 11.2% m=1014 m=1014 m=1014 m=1014 11-29 11.2% m=1014 m=1014 m=1014 m=1014 11-39 4. B. If you participated but don't remember who sponsored the activity m=1014 m=1014 m=1014 11-9 14. 5. While school has been in session this academic year, about how many hours per week have you spent working for pay? m=1014 m=1014 m=1014 m=1014 <td></td> <td></td> <td>01 494</td> <td>n=1013</td>			01 494	n=1013
 ¹³⁻⁴ d. A University program ¹³⁻⁶ A. D. A constant of the activity ¹³⁻⁶ A. B. If you participated in a community service project project sprogram by a group outside the university ¹³⁻⁶ A. B. If you participated in a community service project the activity ¹³⁻⁶ A. B. If you participated in a community service project project sprogram by a group outside the university ¹³⁻⁶ A. B. If you participated in a community service project to your personal and professional growth? ¹³⁻⁶ A. B. If you participated in a community service project to your personal and professional growth? ¹³⁻⁷ A. D. Hyou participated in a community service project project your years and you personal and professional growth? ¹³⁻⁶ A. B. If you participated in a community service project to your personal and professional growth? ¹³⁻⁷ A. D. Hyou participated in a community service project year, about how many hours per week have you spent working for pay? 				
 No		res	8.0%	
 No 91.2% 91.2% 91.2% 91.2% 91.3% 92.4% 91.1% 92.4% 93.9 9. Participated in a community service project organized by a group outside the university 93.9 9. Participated in a community service project organized by a group outside the university 93.9 9. Participated but don't remember who sponsored the activity 94.4% 95.4% 95.6% 95.6% 95.6% 95.6% 95.6% 95.6% 95.6% 95.7% 95.7%<td>^{13.4)} d. A University program</td><td></td><td></td><td></td>	^{13.4)} d. A University program			
 ^{13.6} e. An academic college, department/program or course ^{13.6} h. A non-academic center, unit/department, etc. ^{13.7} g. Participated in a community service project organized by a group outside the university ^{13.6} h. Participated but don't remember who sponsored the activity ^{13.6} h. Participated but don't remember who sponsored the activity ^{13.6} h. Participated in a community service project organized by a group outside the university ^{13.6} h. Participated but don't remember who sponsored the activity ^{13.6} h. Participated but don't remember who sponsored the activity ^{13.6} h. Participated but don't remember who sponsored the activity ^{13.6} h. Participated but don't remember who sponsored the activity ^{13.6} h. Participated but don't remember who sponsored the activity ^{13.6} h. Participated but don't remember who sponsored the activity ^{13.6} h. Participated but don't remember who sponsored the activity ^{13.6} h. Participated in a community service project organized by any of the spone, to what extend id the experience (s) contribute to your personal and professional growth? ^{14.5} While school has been in session this academic year, about how many hours per week have you spent working for pay? 		No	81.2%	n=1004
or course No 73.6% n=1014 13.6) f. A non-academic center, unit/department, etc. No 88.8% n=1010 13.7) g. Participated in a community service project organized by a group outside the university No 74.9% n=1014 13.9) h. Participated but don't remember who sponsored the activity No 74.9% n=1014 13.9) h. Participated in a community service project sponsored by any of the above, to what extend tid the experience (s) contribute to your personal and professional growth? Not at all 34.7% 9% 13.0% 32.6% 11.0%<		Yes	18.8%	
or course No 73.6% n=1014 13.6) f. A non-academic center, unit/department, etc. No 88.8% n=1010 13.7) g. Participated in a community service project organized by a group outside the university No 74.9% n=1014 13.9) h. Participated but don't remember who sponsored the activity No 74.9% n=1014 13.9) h. Participated in a community service project sponsored by any of the above, to what extend tid the experience (s) contribute to your personal and professional growth? Not at all 34.7% 9% 13.0% 32.6% 11.0%<				
No 24.5% 13.0° f. A non-academic center, unit/department, etc. No 88.8% 11.2% 13.7° g. Participated in a community service project organized by a group outside the university No 74.9% 13.0° h. Participated but don't remember who sponsored the activity No 74.9% 13.0° h. Participated but don't remember who sponsored the activity No 74.9% 13.0° A. B. If you participated in a community service project sponsored by any of the above, to what extend did the experience (s) contribute to your personal and professional growth? 14. 5. While school has been in session this academic year, about how many hours per week have you spent working for pay?				
 Yes 26.4% (13.9) f. A non-academic center, unit/department, etc. No 88.8% (n=100) Yes 11.2% (13.7) g. Participated in a community service project organized by a group outside the university No 74.9% (n=1014) Yes 2.5.1% (13.8) h. Participated but don't remember who sponsored the activity No 84.4% (n=108) Yes 15.6% (13.9) 4. B. If you participated in a community service project sponsored by any of the above, to what extend did the experience (s) contribute to your personal and professional growth? (14. 5. While school has been in session this academic year, about how many hours per week have you spent working for pay? 		Νο	73.6%	n=1014
 ^{13.6)} f. A non-academic center, unit/department, etc. No No Restlema to the sponsored the activity No No No No Restlema to the sponsored the activity No Restlema to the sponsored the activity No Restlema to the sponsored the activity No Restlema to the activity Restlema to the activity to the ac				
 No			20.170	
 No	^{13.6)} f. A non-academic center, unit/department, etc.			
 ^{13.7} g. Participated in a community service project organized by a group outside the university No		No	88.8%	n=1010
organized by a group outside the university No 74.9% n=1014 Yes 25.1% 13.8) h. Participated but don't remember who sponsored the activity No 64.4% No 15.6% 13.9) 4. B. If you participated in a community service project sponsored by any of the above, to what extent did the experience (s) contribute to your personal and professional growth? Not at all 12.3 × 4.4% 13.8% 39.4% yer much 12.2% 14. 5. While school has been in session this academic year, about how many hours per week have you spent working for pay? 14. 5. While school has been in session this academic year, about how many hours per week have you spent working for		Yes	11.2%	
organized by a group outside the university No 74.9% n=1014 Yes 25.1% 13.8) h. Participated but don't remember who sponsored the activity No 64.4% No 15.6% 13.9) 4. B. If you participated in a community service project sponsored by any of the above, to what extent did the experience (s) contribute to your personal and professional growth? Not at all 12.3 × 4.4% 13.8% 39.4% yer much 12.2% 14. 5. While school has been in session this academic year, about how many hours per week have you spent working for pay? 14. 5. While school has been in session this academic year, about how many hours per week have you spent working for				
 ^{No} (4.9%) Yes 25.1% ^{13.8)} h. Participated but don't remember who sponsored the activity ^{13.9)} 4. B. If you participated in a community service project sponsored by any of the above, to what extent did the experience (s) contribute to your personal and professional growth? ^{14. 5.} While school has been in session this academic year, about how many hours per week have you spent working for pay? 	organized by a group outside the			
 ^{13.8)} h. Participated but don't remember who sponsored the activity No		No	74.9%	n=1014
 ^{13.8)} h. Participated but don't remember who sponsored the activity No		Yes	25.1%	
the activity No			_	
 No Yes 13.9) 4. B. If you participated in a community service project sponsored by any of the above, to what extent did the experience (s) contribute to your personal and professional growth? Not at all Not at all 1 2 3 4 	 ^{13.8)} h. Participated but don't remember who sponsored the activity 			
 ^{13.9)} 4. B. If you participated in a community service project sponsored by any of the above, to what extent did the experience (s) contribute to your personal and professional growth? ^{14. 5. While school has been in session this academic year, about how many hours per week have you spent working for pay?} 		No	84.4%	n=1008
 ^{13.9)} 4. B. If you participated in a community service project sponsored by any of the above, to what extent did the experience (s) contribute to your personal and professional growth? ^{13.9)} Not at all ^{13.7%} 8.1% 18.8% 39.4% development of the above, to what extent did the experience (s) development of the above, to your personal and professional growth? ^{13.9)} Not at all ^{13.7%} 8.1% 18.8% 39.4% development of the above, to what extent did the experience (s) development of the above, to your personal and professional growth? ^{14.5.} While school has been in session this academic year, about how many hours per week have you spent working for pay? 		Yes	15.6%	
 ^{13.9)} 4. B. If you participated in a community service project sponsored by any of the above, to what extent did the experience (s) contribute to your personal and professional growth? ^{13.9)} Not at all ^{13.7%} 8.1% 18.8% 39.4% development of the above, to what extent did the experience (s) development of the above, to your personal and professional growth? ^{13.9)} Not at all ^{13.7%} 8.1% 18.8% 39.4% development of the above, to what extent did the experience (s) development of the above, to your personal and professional growth? ^{14.5.} While school has been in session this academic year, about how many hours per week have you spent working for pay? 				
to your personal and professional growth? 1 2 3 4 14. 5. While school has been in session this academic year, about how many hours per week have you spent working for pay?	project sponsored by any of the above, to what extent did the experience (s)	<u>33.7% 8.1% 18.8% 39.4%</u>	Very much	av.=2.64 md=3
pay?		1 2 3 4		
		c year, about how many hours per week h	ave you spent v	vorking for
		0)		

14.1)	a.	on	campus?	
-------	----	----	---------	--



15. Section D: Other Offices That Serve You

These next questions ask for your opinion about the services provided by various offices on campus, the staff associated with those offices, and about campus safety.

1. First, in thinking about your past two years at Fayetteville State University, please rate your satisfaction with the **services** provided by the following offices on campus.

(very satisfied, satisfied, neither satisfied nor dissatisfied, dissatisfied, very dissatisfied, no experience to judge)

^{15.1)} a. Registrar's Office	Very Dissatisfied	Very Satisfied	n=943 av.=4.2 md=4 dev.=0.95 ab.=83
^{15.2)} b. Financial Aid: Application/award process	Very Dissatisfied	Very Satisfied	n=899 av:=4.14 md=4 dev:=1.07 ab.=124
^{15.3)} c. Financial Aid: Disbursement process	Very Dissatisfied	Very Satisfied	n=870 av.=4.17 md=4 dev.=1.07 ab.=158
^{15.4)} d. Dining Services	Very Dissatisfied	Very Satisfied	n=494 av.=4.01 md=4 dev.=1.04 ab.=530



dev.=1.02 ab.=141

5

3

4

		2022-2023 Graduating Senior Survey (All D
^{16.3)} c. Financial Aid: Disbursement process	Very Dissatisfied	27 34 106 255 424 3.2% 4% 12.5% 30.1% 50.1% 1 2 3 4 5 1 2 3 4 5
^{16.4)} d. Dining Services	Very Dissatisfied	10 13 99 132 226 2.1% 2.7% 20.6% 27.5% 47.1% Very Satisfied au=48(au=4 dev=i ab.=5
^{16.5)} e. Health Services	Very Dissatisfied	10 12 95 140 226 2.1% 2.5% 19.7% 29% 46.8% 19.7% 29% 46.8% 1 2 3 4 5
^{16.6)} f. Counseling (personal, interpersonal, or psychological)	Very Dissatisfied	10 6 86 118 218 2.3% 1.4% 19.6% 26.9% 49.8% 1 2 3 4 5
^{16.7)} g. Cashier/Student Accounts/ Billing Office	Very Dissatisfied	22 21 95 262 375 2.8% 2.7% 12.3% 33.8% 48.4% 12.3% 33.8% 48.4% Very Satisfied md-4 dev.= ab.=2
^{16.8)} h. Housing and Residence Life	Very Dissatisfied	18 22 93 102 172 4.4% 5.4% 22.9% 25.1% 42.3% 1 2 3 4 5
^{16.9)} i. Bookstore	Very Dissatisfied	13 1.5% 1.8% 11.4% 32.3% 53% Very Satisfied n=88' au=4 md=5 dev.=1 ab.=1
^{16.10)} j. Campus recreation	Very Dissatisfied	7 12 93 115 188 1.7% 2.9% 22.4% 27.7% 45.3% Very Satisfied n=415 1 2 3 4 5
^{16.11)} k. On-campus shuttle/ transportation services	Very Dissatisfied	9 10 95 77 144 2.7% 3% 28.4% 23% 43% 1 2 3 4 5
^{16.12)} I. Parking	Very Dissatisfied	99 15.5% 8.8% 17.6% 27.3% 30.9% Very Satisfied 1 2 3 4 5
^{16.13)} m. Campus Police Department	Very Dissatisfied	53 29 105 141 181 10.4% 5.7% 20.6% 27.7% 35.6% 1 2 3 4 5

^{16.14)} 3. Over the past two years, how often have you had concerns with your personal safety on campus?		
	Never	62.8% n=938
	Seldom	19.3%
	Sometimes	13.8%
	Frequently ()	4.2%
17. Section E: Your Conclusions		
	13 89 448 443	
^{17.1)} 1. All things considered, how would you characterize the learning environment on this campus?	Very weak	Very strong n=993 av=3.33 md=3 dev.=0.69
18. 2. All things considered, how would you		
evaluate the quality of instruction? (excellent, good, fair, poor)		
^{18.1)} a. In your major?	Poor 19 89 320 599 1.9% 8.7% 31.2% 58.3% 1 2 3 4	Excellent n=1027 av.=3.46 md=4 dev.=0.73
^{18.2)} b. Overall?	Poor $17 $	Excellent n=1020 av.=3.4 md=4 dev.=0.73
 ^{18.3)} 3. All things considered, how would you evaluate the overall education that you are receiving at this institution? 	Poor 17 83 349 568 1.7% 8.2% 34.3% 55.9% 1 2 3 4	Excellent n=1017 av.=3.44 md=4 dev.=0.71
^{18.4)} 4. Would you recommend this institution to a friend considering college?		
	No	7.1% n=1026
	Not sure	13.1%
	Yes	79.8%
 ^{18.5)} 5. If you could start over again, would you still choose to attend this institution? 		
	No	8.4% n=1018
	Not sure	17.9%
	Yes	73.7%
19. Section F: Graduation and Beyond		
^{19.1)} 1. Has it taken you longer than four years (i.e., eight consecutive semesters of enrollment) to graduate?		
	No []	60.9% n=1023
	Yes	39.1%

20. 2. (IF F1='yes', if F1='no' proceed to new longer than four years to graduate. Please indi	t question) Listed icate the top three	below are various reasons why reasons it took you longer than f	it might have take our years to gradu	n you uate.
(Response options: Most Important, 2nd Most	Important, 3rd Mo	st Important)		
^{20.1)} a. I wanted to/was advised to take a lighter cours load	se			
	not selected		73.6%	n=667
	third most important		8.7%	
	second most important most important	_	10%	
	most important		7.6%	
^{20.2)} b. I could not get the courses I needed				
	not selected		68.1%	n=658
	third most important		7.6%	
	second most important		10.8%	
	most important		13.5%	
c. I lost credits when I transferred to FSU				
	not selected		73.3%	n=658
	third most important	0	4.7%	
	second most important		7.8%	
	most important		14.3%	
d. I changed majors				
	not selected		64.6%	n=655
	third most important		6.6%	
	second most important		9.6%	
	most important		19.2%	
e. I am graduating with more than one major				
	not selected		88.4%	n=649
	third most important		2.3%	
	second most important	•	3.9%	
	most important	0	5.4%	

f. My participation in a Study Abroad program				
	not selected		94.4%	n=644
	third most important	0	1.2%	
Se	econd most important	0	2.2%	
	most important	0	2.2%	
^{20.7)} g. My participation in a co-op, internship, practicum, student teaching, etc.				
	not selected		86.8%	n=643
	third most important	0	3.1%	
St	econd most important	0	4.8%	
	most important	0	5.3%	
$^{\scriptscriptstyle 20.8)}$ h. The number of hours I spent working for pay				
	not selected		59.9%	n=656
	third most important		6.9%	
St	econd most important		13.4%	
	most important		19.8%	
^{20.9)} i. Financial reasons			 	
	not selected		62.6%	n=652
	third most important		6.4%	
St	econd most important		11.2%	
	most important		19.8%	
 ^{20.10)} j. I went part-time for personal (non-financial) reasons (e.g., medical, family, etc.) 			 	
	not selected		76.2%	n=648
	third most important	0	5.2%	
Se	econd most important		8.2%	
	most important		10.3%	
^{20.11)} k. I took a semester or more off for personal (non-financial) reasons (e.g., medical, family, etc.)			 	
	not selected		69.7%	n=664
	third most important	0	5.3%	
St	econd most important		9.6%	
	most important		15.4%	

20.6)

^{20.12)} I. Other reasons		
not selected	79.5%	n=628
third most important	4.8%	
second most important	4.1%	
most important	11.6%	
 ^{20.14)} 3. Please indicate the best description of your primary plans following graduation by marking the one most appropriate response below. (Mark only One response) 		
Other 🗍	4.6%	n=882
I don't know yet	8.7%	
I will be starting or raising a family []	1.4%	
I will be engaged in volunteer activity (e.g., Peace Corps)	0.5%	
I will be entering or continuing military service	4.1%	
I am neither seeking employment nor planning on attending school next year	1.2%	
I will take more undergraduate courses next year [1%	
I will be going to graduate or professional school part-time and working part-time next year	10.7%	
I will be going to graduate or professional school full-time next year	13.3%	
I am currently seeking, or plan to seek, paid employment	25.2%	
I will continue in my current paid job	19.3%	
I have accepted a part-time paid job	0.2%	
I have accepted a full-time paid job, not related to my field of study (not by choice) 🛽	0.9%	
l have accepted a full-time paid job, not related to my field of study (by choice) 🛽	1%	
I have accepted a full-time paid job related to my field of study	7.9%	
21. Section G: Supplementary Questions		
^{21.1)} 1. What is your gender?		

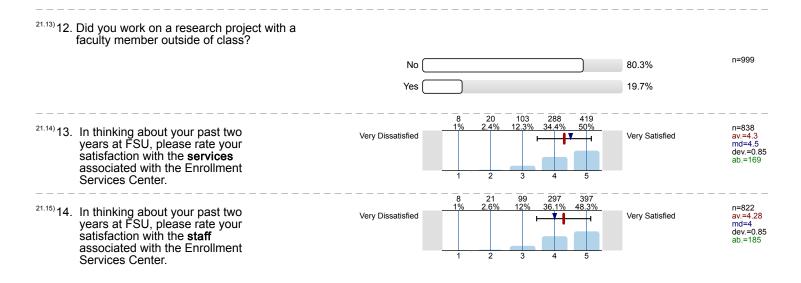
Male	25.7% n=1014	
Female	74.3%	
		_
^{21.2)} 2. What is your race/ethnicity?		
White	24.6% n=1013	
Black or African American	59.2%	
American Indian or Alaska Native ()	1.9%	
Asian ()	1.9%	
Native Hawaiian or other Pacific Islander	0.5%	
Hispanic	6.6%	
Other 🗌	5.3%	
		_

n=1018

Accounting	\square	6.5%
Art Education	[0.3%
Banking & Finance		1.1%
Biology	- 0	3.4%
Biology, Sec. Ed	[0.1%
Biotechnology	Ī	0.7%
Birth-Kindergarten	0	1.3%
Business Admin		13.8%
Chemistry	[0.5%
Communication	0	1.2%
Computer Science	0	2.5%
Criminal Justice (8.9%
Elementary Education (0	2.5%
English, Language and Lit. (0	2%
English Language & Lit. Sec. Ed	[0.1%
Fire & Emergency Services Administration (0	3.3%
Forensic Science (0	2.2%
Geospatial Sciences		0.2%
Healthcare Administration (0	3.7%
History]	1%
Intelligence Studies	1	0.7%
Interdisciplinary Studies (0	5%
Mathematics	[0.2%
Middle Grades	[0.1%
MIS	[0.4%
Music	[0.1%
Nursing		10.8%
Physical Education	0	2.2%
Political Science	1	1%
Psychology		13.9%
Social Sciences, Sec, Ed	[0.1%
Social Work	0	3.6%
Sociology		5.5%
Spanich Ed (K-12)		0.1%
Theatre	•	0.3%
Visual Arts	[1%

lf y se	you answered the previous question, please lect a salary range				
		0<20,000		10.7%	n=516
		20-29,999		8.9%	
		30-39,999		17.4%	
		40-49,999		13.8%	
		50,000+		49.2%	
 ^{21.7)} 6,	Were you accepted into a :				
		Medical School ()		1.6%	n=123
		Law School 🗍		4.9%	
		Veterinary School		0.8%	
	C	- Graduate Education Program		81.3%	
	Gra	aduate Engineering Program ()		1.6%	
		Graduate Nursing Program		9.8%	
 21.8) 7.	To what extent did your FSU experience help you develop a global perspective?	Not at all	53 126 336 5.7% 13.5% 36.1%	415 44.6% 1 4	n=930 av.=3.2 md=3 dev.=0.88 ab.=67
^{21.9)} 8.	To what extent did your FSU experience help you develop critical thinking skills?	Not at all	20 67 341 2.1% 6.9% 35% 1 2 3	545 56% Very much	n=973 av.=3,45 md=4 dev.=0.71 ab.=19
	In your senior year, approximately how man hours did you spend outside of class preparing for class?	y			
		1-4		21.7%	n=996
		5-8		31.8%	
		9-12		19.6%	
		More than 12		26.9%	
 ^{21.11)} 10	Approximately what percentage of your major courses required papers or reports of more than ten pages?				
		Less than 25%		45.7%	n=999
		25%		23%	
		50% 🤇		17.7%	
		75%+		13.5%	
^{21.12)} 11	. Did your major provide an opportunity for you to integrate knowledge from various major courses, such as through a capstone course, senior project or thesis, or senior seminar?				
		No		17.4%	n=996
		Yes		82.6%	

21.5)



Profile

Compilation:

2022-2023 Graduating Senior Survey (All Depts)

Values used in the profile line: Mean

2. Section A. Faculty Contributions

Please rate your overall satisfaction with **instructors in your major department** on each of the following: (*very satisfied, satisfied, neither satisfied nor dissatisfied, dissatisfied, very dissatisfied*)

2 1)	The first of the second second second second second second			No. O. F. S. J				
2.1)	a. Their ability to motivate me to do my best	Very Dissatisfied		Very Satisfied	n=1037	av.=4.27	md=4.00	dev.=0.86
2.2)	b. How carefully they explain the expectations of student performance in the course	Very Dissatisfied		Very Satisfied	n=1036	av.=4.31	md=4.00	dev.=0.80
2.3)	c. How well they explain course material	Very Dissatisfied		Very Satisfied	n=1035	av.=4.24	md=4.00	dev.=0.85
2.4)	d. The extent to which they encourage class discussion	Very Dissatisfied		Very Satisfied	n=1031	av.=4.31	md=4.00	dev.=0.84
2.5)	 How effectively they use instructional technology in teaching and learning activities 	Very Dissatisfied		Very Satisfied	n=1037	av.=4.30	md=4.00	dev.=0.83
2.6)	f. How quickly they provide feedback on my work	Very Dissatisfied		Very Satisfied	n=1037	av.=4.09	md=4.00	dev.=0.96
2.7)	g. The helpfulness of their feedback on my work	Very Dissatisfied		Very Satisfied	n=1035	av.=4.19	md=4.00	dev.=0.92
2.8)	h. The extent to which they consider different learning styles	Very Dissatisfied		Very Satisfied	n=1033	av.=4.05	md=4.00	dev.=1.00
2.9)	i. Overall satisfaction with instructors in your major	Very Dissatisfied		Very Satisfied	n=1023	av.=4.28	md=4.00	dev.=0.88
3.1)	 Throughout the various stages of my academic career at Fayetteville State University, I had access 	Strongly disagree		Strongly agree	n=1031	av.=4.21	md=4.00	dev.=0.96
	academic career		<u> </u>	Strongly agree	n=1031	av.=4.21	md=4.00	dev.=0.96
	academic career at Fayetteville State University, I had access		<u>├</u>	Strongly agree	n=1031	av.=4.21	md=4.00	dev.=0.96
	academic career at Fayetteville State University, I had access			Strongly agree	n=1031	av.=4.21 av.=3.98		dev.=0.96
5.	academic career at Fayetteville State University, I had access 2. Academic advising in your major	disagréé						dev.=1.16
5 .1) 5 .2)	academic career at Fayetteville State University, I had access 2. Academic advising in your major a. Advisor spending sufficient time with me b. Advisor helping me understand degree	disagree Very Dissatisfied Very		Very Satisfied	n=1003	av.=3.98	md=4.00	dev.=1.16 dev.=1.11
5 .1) 5 .2) 5 .3)	academic career at Fayetteville State University, I had access 2. Academic advising in your major a. Advisor spending sufficient time with me b. Advisor helping me understand degree requirements and course sequencing c. Advisor helping me to be aware of and understand relevant campus policies	disagree Very Dissatisfied Very Dissatisfied Very		Very Satisfied	n=1003 n=1014	av.=3.98 av.=4.09	md=4.00 md=4.00 md=4.00	dev.=1.16 dev.=1.11
5.1) 5.2) 5.3) 5.4)	 academic career at Fayetteville State University, I had access 2. Academic advising in your major a. Advisor spending sufficient time with me b. Advisor helping me understand degree requirements and course sequencing c. Advisor helping me to be aware of and understand relevant campus policies and procedures d. Advisor helping me think about post- graduation educational options (e.g., 	disagree Very Dissatisfied Very Dissatisfied Very Dissatisfied Very		Very Satisfied Very Satisfied Very Satisfied	n=1003 n=1014 n=928	av.=3.98 av.=4.09 av.=4.03	md=4.00 md=4.00 md=4.00 md=4.00	dev.=1.16 dev.=1.11 dev.=1.11

5.7) g. Advisor helping me to understand and develop a clear path to achieve my career goals	Very Dissatisfied		Very Satisfied	n=929	av.=3.79	md=4.00	dev.=1.25
 5.8) h. Advisor providing me with information about whom to contact with non- academic problems or concerns 	Very Dissatisfied		Very Satisfied	n=949	av.=3.92	md=4.00	dev.=1.21
^{5.9)} i. Academic advising overall	Very Dissatisfied		 Very Satisfied	n=1011	av.=3.96	md=4.00	dev.=1.18
6. 3. Library services							
0. J. LIDIALY SELVICES							
6.1) a. Helpfulness of staff	Very Dissatisfied		Very Satisfied	n=737	av.=4.34	md=5.00	dev.=0.80
6.2) b. Space for individual student work	Very Dissatisfied		Very Satisfied	n=702	av.=4.41	md=5.00	dev.=0.79
6.3) c. Space for group work	Very Dissatisfied		Very Satisfied	n=687	av.=4.36	md=5.00	dev.=0.82
6.4) d. Training/instruction for using library and information resources	Very Dissatisfied	+ +	Very Satisfied	n=733	av.=4.32	md=5.00	dev.=0.80
6.5) e. Access to databases and resources	Very Dissatisfied		 Very Satisfied	n=828	av.=4.40	md=5.00	dev.=0.78
6.6) f. Access to online library resources	Very Dissatisfied		Very Satisfied	n=855	av.=4.43	md=5.00	dev.=0.77
6.7) g. Hours of operation	Very Dissatisfied		Very Satisfied	n=734	av.=4.30	md=5.00	dev.=0.88
6.8) h. Effectiveness of library resources and services in improving my learning experience	Very Dissatisfied		Very Satisfied	n=787	av.=4.39	md=5.00	dev.=0.79
^{6.9)} i. Library services overall	Very Dissatisfied		Very Satisfied	n=826	av.=4.40	md=5.00	dev.=0.76
7. 4. Information Technology							
7.1) a. Training on the technology I need to use				n=821	av.=4.17	md=4.00	dev.=0.90
7.2) b. Assistance from the helpdesk in solving my technology problems				n=841	av.=4.28	md=4.00	dev.=0.86
7.3) c. Hours of operation for university computer labs				n=693	av.=4.20	md=4.00	dev.=0.92
7.4) d. Availability of equipment and software in university computer labs to meet my needs				n=697	av.=4.25	md=4.00	dev.=0.86
^{7.5)} e. Availability of wireless access on campus				n=723	av.=4.07	md=4.00	dev.=1.05
7.6) f. Online course management systems(s) used in my classes (e.g., Blackboard)				n=936	av.=4.33	md=5.00	dev.=0.82
7.7) g. Effectiveness of information technology in improving my learning experience				n=895	av.=4.25	md=4.00	dev.=0.82
 ^{7.8)} h. Information technology services overall 				n=914	av.=4.25	md=4.00	dev.=0.80
8. 5. Career Services							

^{8.1)} a. Helpfulness of staff		1	n=765	av.=4.26	md=4.00	dev.=0.88
8.2) b. Information on internships, co-ops, and other career-related experiences		<u> </u>	n=791	av.=4.18	md=4.00	dev.=0.95

			 1 1	1				
8.3)	c. Access to employment opportunities (e.g., career fairs, interviews, job listings, etc.)	Very Dissatisfied		Very Satisfied	n=810	av.=4.23	md=4.00	dev.=0.88
8.4)	 Assistance with resume preparation, interviewing skills, networking, salary negotiations, etc. 	Very Dissatisfied		Very Satisfied	n=734	av.=4.13	md=4.00	dev.=0.97
8.5)	 e. Help with self-assessment related to careers (e.g., Strong Interest Inventory, MBTI, Focus 2) 	Very Dissatisfied		Very Satisfied	n=698	av.=4.08	md=4.00	dev.=0.99
8.6)	f. Availability of career resources online	Very Dissatisfied		Very Satisfied	n=790	av.=4.16	md=4.00	dev.=0.95
8.7)	 g. Information on academic majors, minors, and certifications related to my career interests 	Very Dissatisfied		Very Satisfied	n=797	av.=4.15	md=4.00	dev.=0.94
8.8)	h. Assistance with career options in the military	Very Dissatisfied		Very Satisfied	n=617	av.=4.06	md=4.00	dev.=0.99
8.9)	i. Assistance with career options in volunteering organizations (e.g., Peace Corps, Teach for	Very Dissatisfied	ł	Very Satisfied	n=661	av.=4.05	md=4.00	dev.=1.01
8.10)	j. Assistance with preparing for graduate/ professional school (e.g., medicine, law)	Very Dissatisfied	<u>{</u>	Very Satisfied	n=699	av.=4.00	md=4.00	dev.=1.08
8.11)	 Information on "soft skills" (e.g., teamwork, interpersonal skills, time management, interacting with diverse people) needed 	Very Dissatisfied	<u> </u>	Very Satisfied	n=740	av.=4.10	md=4.00	dev.=0.98
8.12)	 Information on labor market data and knowledge specifically related to career interests (e.g., median pay, entry-level 	Very Dissatisfied	+ +	Very Satisfied	n=706	av.=3.99	md=4.00	dev.=1.05
8.13)	m. Career services overall	Very Dissatisfied		Very Satisfied	n=787	av.=4.09	md=4.00	dev.=0.97

10. 1. To what extent do you think your college education contributed to your knowledge, skills, and personal development in each of the following areas?

		1		I				
10.1)	a. Writing effectively	Not at all	1	Very much	n=1019	av.=3.48	md=4.00	dev.=0.71
10.2)	 b. Speaking effectively(i.e., to large and small groups and making presentations) 	Not at all		Very much	n=1006	av.=3.38	md=4.00	dev.=0.79
10.3)	c. Listening attentively	Not at all		Very much	n=1007	av.=3.44	md=4.00	dev.=0.74
10.4)	d. Comprehending written and oral information	Not at all		Very much	n=1018	av.=3.50	md=4.00	dev.=0.70
10.5)	e. Using mathematics skills	Not at all		Very much	n=1001	av.=3.28	md=3.00	dev.=0.86
10.6)	f. Applying scientific methods of inquiry	Not at all		Very much	n=1004	av.=3.37	md=4.00	dev.=0.79
10.7)	g. Applying analytic skills	Not at all		Very much	n=1015	av.=3.47	md=4.00	dev.=0.69
10.8)	h. Using critical thinking skills	Not at all		Very much	n=1021	av.=3.57	md=4.00	dev.=0.65
10.9)	i. Using technologies appropriate to my discipline	Not at all		Very much	n=1011	av.=3.48	md=4.00	dev.=0.71
10.10)	j. Developing leadership skills	Not at all		Very much	n=1009	av.=3.42	md=4.00	dev.=0.79
10.11)	k. Working effectively as part of a team	Not at all		Very much	n=1006	av.=3.38	md=4.00	dev.=0.81
10.12)	 Experiencing personal growth (e.g., self-discipline, responsibility, self-awareness, etc.) 	Not at all		Very much	n=1019	av.=3.52	md=4.00	dev.=0.71
10.13)	 Ability to work with people from diverse backgrounds 	Not at all		Very much	n=1014	av.=3.50	md=4.00	dev.=0.73
10.14)	n. Sensitivity to issues associated with racial equity	Not at all		Very much	n=975	av.=3.43	md=4.00	dev.=0.80
10.15)	o. Sensitivity to issues associated with gender equity	Not at all		Very much	n=959	av.=3.38	md=4.00	dev.=0.85

12. 2. B. If you participated in any of the above activities (either for or not for course credit), to what extent did the experience(s) contribute to your personal and professional growth?

(Very much, Somewhat, A little, Not at all)

^{12.1)} a. Co-op	Not at all	Very much	n=633	av.=1.37	md=1.00	dev.=0.87
^{12.2)} b. Paid internship	Not at all	Very much	n=650	av.=1.68	md=1.00	dev.=1.15
^{12.3)} c. Unpaid internship	Not at all	Very much	n=641	av.=1.72	md=1.00	dev.=1.18
^{12.4)} d. Practicum	Not at all	Very much	n=658	av.=1.64	md=1.00	dev.=1.11
^{12.5)} e. Student teaching	Not at all	Very much	n=638	av.=1.59	md=1.00	dev.=1.08
^{12.6)} e. Service learning	Not at all	Very much	n=655	av.=2.02	md=1.00	dev.=1.26
^{12.7)} g. Clinicals	Not at all	Very much	n=641	av.=1.72	md=1.00	dev.=1.20
^{12.9)} 3. B. If yes, to what extent did this experience contribute to your personal and professional	Not at all	Very much	n=524	av.=2.16	md=1.00	dev.=1.31

13. 4. A. During the past two years, did you participate in any community service project(s) sponsored by the following at Fayetteville State University or a group outside the university? (mark all that apply)

(yes-participated in community service sponsored by this group; no, did not participate)

13.9) 4. B. If you participated in a community service	Not at all		Very much	n=725	av.=2.64	md=3.00	dev.=1.30
project sponsored by any of the above,							

15. Section D: Other Offices That Serve You

These next questions ask for your opinion about the services provided by various offices on campus, the staff associated with those offices, and about campus safety.

1. First, in thinking about your past two years at Fayetteville State University, please rate your satisfaction with the **services** provided by the following offices on campus.

(very satisfied, satisfied, neither satisfied nor dissatisfied, dissatisfied, very dissatisfied, no experience to judge)

^{15.1)} a. Registrar's Office	Very Dissatisfied		Very Satisfied	n=943	av.=4.20	md=4.00	dev.=0.95
^{15.2)} b. Financial Aid: Application/award process	Very Dissatisfied	<u> </u>	Very Satisfied	n=899	av.=4.14	md=4.00	dev.=1.07
^{15.3)} c. Financial Aid: Disbursement process	Very Dissatisfied		Very Satisfied	n=870	av.=4.17	md=4.00	dev.=1.07
^{15.4)} d. Dining Services	Very Dissatisfied		Very Satisfied	n=494	av.=4.01	md=4.00	dev.=1.04
^{15.5)} e. Health Services	Very Dissatisfied		Very Satisfied	n=493	av.=4.11	md=4.00	dev.=0.98
^{15.6)} f. Counseling (personal, interpersonal, or psychological)	Very Dissatisfied		Very Satisfied	n=464	av.=4.13	md=4.00	dev.=1.00
15.7) g. Cashier/Student Accounts/ Billing Office	Very Dissatisfied		Very Satisfied	n=822	av.=4.18	md=4.00	dev.=0.98
^{15.8)} h. Housing and Residence Life	Very Dissatisfied		Very Satisfied	n=408	av.=3.82	md=4.00	dev.=1.18

^{15.9)} i. Bookstore	Very _ Dissatisfied	<u> </u>	Very Satisfied	n=910	av.=4.32 md=5.00 dev.=0.86
^{15.10)} j. Campus recreation	Very Dissatisfied		Very Satisfied	n=415	av.=4.07 md=4.00 dev.=1.02
^{15.11)} k. On-campus shuttle/ transportation services	Very Dissatisfied		Very Satisfied	n=330	av.=3.98 md=4.00 dev.=1.04
^{15.12)} I. Parking	Very Dissatisfied		Very Satisfied	n=673	av.=3.32 md=4.00 dev.=1.45
^{15.13)} m. Campus Police Department	Very Dissatisfied		Very Satisfied	n=518	av.=3.65 md=4.00 dev.=1.32

16. 2. Now, in thinking about your past two years at Fayetteville State University, please rate your satisfaction with the staff associated with the following offices on campus.

(very satisfied, satisfied, neither satisfied nor dissatisfied, dissatisfied, very dissatisfied, no experience to judge)

^{16.1)} a. Registrar's Office	Very _ Dissatisfied			Very Satisfied	n=923	av.=4.25	md=4.00	dev.=0.93
^{16.2)} b. Financial Aid: Application/award process	Very _ Dissatisfied			Very Satisfied	n=879	av.=4.19	md=4.00	dev.=1.02
^{16.3)} c. Financial Aid: Disbursement process	Very _ Dissatisfied			Very Satisfied	n=846	av.=4.20	md=5.00	dev.=1.02
^{16.4)} d. Dining Services	Very _ Dissatisfied			Very Satisfied	n=480	av.=4.15	md=4.00	dev.=0.98
^{16.5)} e. Health Services	Very _ Dissatisfied			Very Satisfied	n=483	av.=4.16	md=4.00	dev.=0.96
^{16.6)} f. Counseling (personal, interpersonal, or psychological)	Very _ Dissatisfied			Very Satisfied	n=438	av.=4.21	md=4.00	dev.=0.96
 ^{16.7)} g. Cashier/Student Accounts/ Billing Office 	Very _ Dissatisfied			Very Satisfied	n=775	av.=4.22	md=4.00	dev.=0.96
^{16.8)} h. Housing and Residence Life	Very _ Dissatisfied			Very Satisfied	n=407	av.=3.95	md=4.00	dev.=1.13
^{16.9)} i. Bookstore	Very _ Dissatisfied		` }_	Very Satisfied	n=881	av.=4.34	md=5.00	dev.=0.86
^{16.10} j. Campus recreation	Very _ Dissatisfied		<u> </u>	Very Satisfied	n=415	av.=4.12	md=4.00	dev.=0.97
^{16.11)} k. On-campus shuttle/ transportation services	Very _ Dissatisfied			Very Satisfied	n=335	av.=4.01	md=4.00	dev.=1.04
^{16.12)} I. Parking	Very _ Dissatisfied			Very Satisfied	n=638	av.=3.49	md=4.00	dev.=1.41
^{16.13)} m. Campus Police Department	Very _ Dissatisfied		<u> </u>	Very Satisfied	n=509	av.=3.72	md=4.00	dev.=1.29
17. Section E: Your Conclusions								
17.1) 1. All things considered, how would you characterize the learning environment on this campus?	Very weak			Very strong	n=993	av.=3.33	md=3.00	dev.=0.69
 All things considered, how we evaluate the quality of instruction (excellent, good, fair, poor) 	ould you n?							
^{18.1)} a. In your major?	Poor			Excellent	n=1027	av.=3.46	md=4.00	dev.=0.73

^{18.2)} b. Overall?	Poor	Excellent	n=1020	av.=3.40	md=4.00	dev.=0.73
18.3) 3. All things considered, how would you evaluate the overall education that you are receiving at this institution?	Poor	Excellent	n=1017	av.=3.44	md=4.00	dev.=0.71
21. Section G: Supplementary Qu	estions					
21.8)7. To what extent did your FSU experience help you develop a global perspective?	Not at all	Very much	n=930	av.=3.20	md=3.00	dev.=0.88
21.9) 8. To what extent did your FSU experience help you develop critical thinking skills?	Not at all	Very much	n=973	av.=3.45	md=4.00	dev.=0.71
^{21.14}) 13. In thinking about your past two years at FSU, please rate your satisfaction with the services	Very Dissatisfied	Very Satisfied	n=838	av.=4.30	md=4.50	dev.=0.85
^{21.15)} 14. In thinking about your past two years at FSU, please rate your satisfaction with the staff	Very Dissatisfied	 Very Satisfied	n=822	av.=4.28	md=4.00	dev.=0.85

Profile Line for Indicators

Compilation:

2022-2023 Graduating Senior Survey (All Depts)

